



A MULTI-LOCAL SPECIALIST

- STORAGE
- RETAIL DISTRIBUTION
- SUPPORT AND SERVICES

OF FUEL PRODUCTS

2017 Annual Results


Outlook



Key figures

Storage

Fuel distribution




KEY FACTS

Support and Services

2017 Annual Results

Outlook





JANUARY

Acquisition of the remaining 50% of Delta Rubis Petrol (raising Rubis' stake to 100%). New name: Rubis Terminal Petrol

MAY

Acquisition of Dinasa and its subsidiary Sodigaz, leading fuel products marketer in Haiti

JULY

Acquisition of Galana Group, leading fuel products marketer in Madagascar

Acquisition of Repsol's LPG distribution and piped networks in Portugal

OCTOBER

Acquisition of EG Retail's motor gas stations in Corsica and 21.5% stake in the fuel logistics company DPLC (already Group's subsidiary)

DÉCEMBER / JANUARY

Acquisition of a bitumen production unit in Iran to secure access to bitumen supply in line with its development strategy



2017 Annual Results

Outlook

Key figures

Storage



KEY FIGURES

As of December 31, 2017

2017 Annual Results

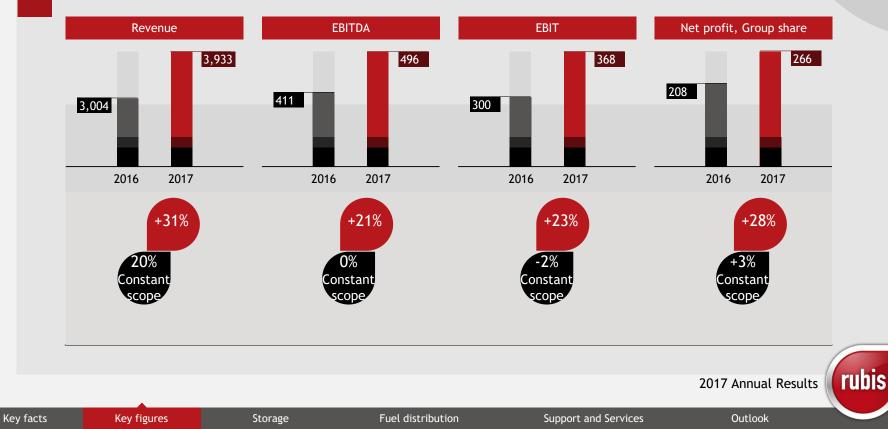


Key facts

Fuel distribution

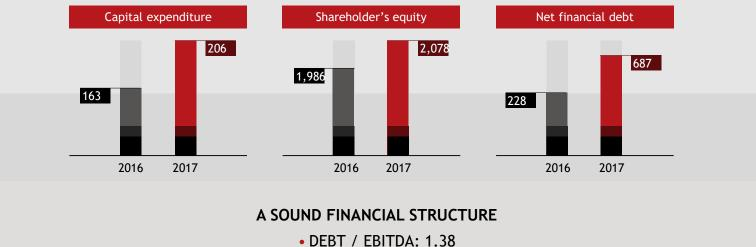
CONSOLIDATED DATA

(in €M)



CONSOLIDATED DATA

(in €M)



- DEBT / EBIIDA: 1.38
- DEBT / EQUITY: 0.33

2017 Annual Results

rubis

Storage

Key figures

CONSOLIDATED DATA

(in €M)

Net financial position as of December 31, 2016	(228)
Cash flow	397
Change in working capital	(84)
Rubis Terminal capex	(48)
Rubis Énergie capex	(114)
Rubis Support and Services capex	(20)
Rubis Holding capex	(23)
Net acquisition of financial assets	(513)
Change in loans and deposit and other items	1
Dividend paid out to shareholders and minority interest	(148)
Increase in shareholder's equity	116
Impact of change in scope and exchanges rates	(23)
Net financial position as of December 31, 2017	(687)

2017 Annual Results


rubis

Key facts

Storage

Key figures

RUBIS TERMINAL



BULK LIQUID STORAGE

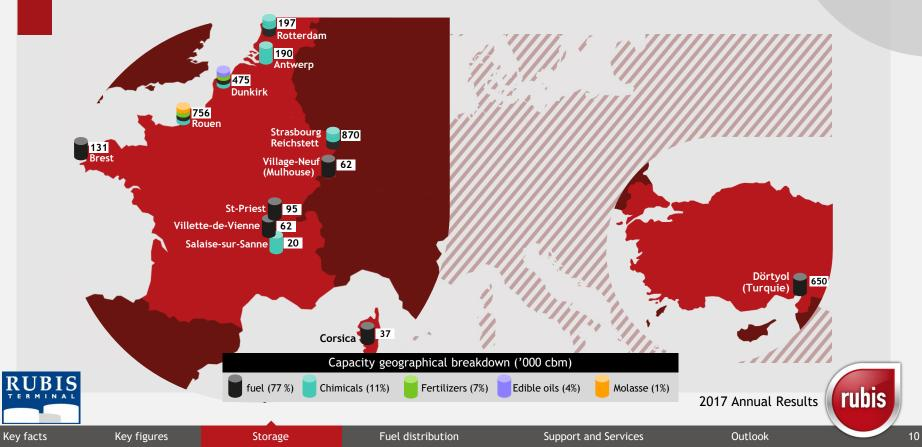
Fuels

- Fertilizers
- Chemicals
- Molasses/edible oils

2017 Annual Results

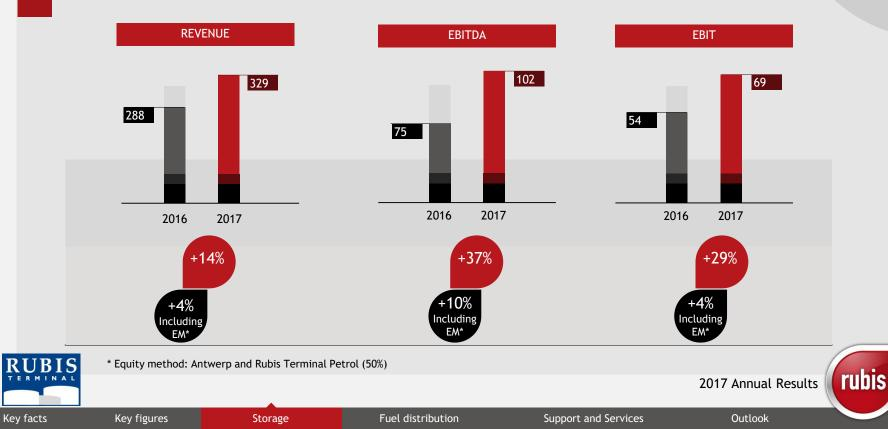


RUBIS TERMINAL - STORAGE CAPACITY: 3.5 MILLION CBM



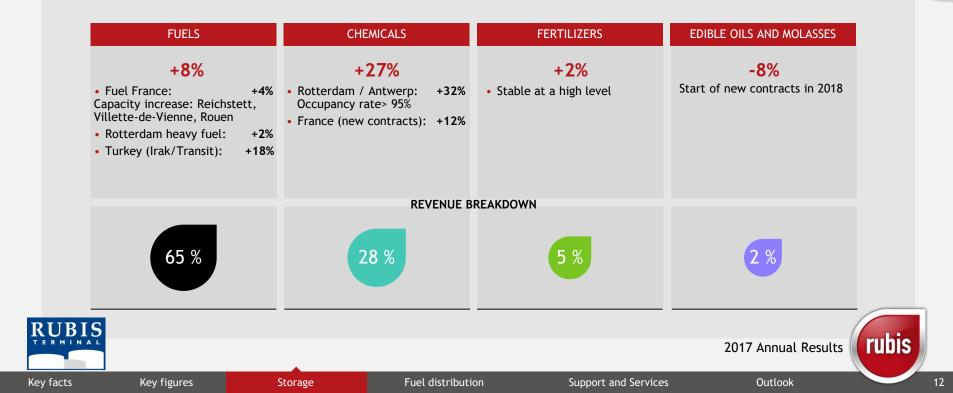
RUBIS TERMINAL - CONSOLIDATED DATA

(in €M)



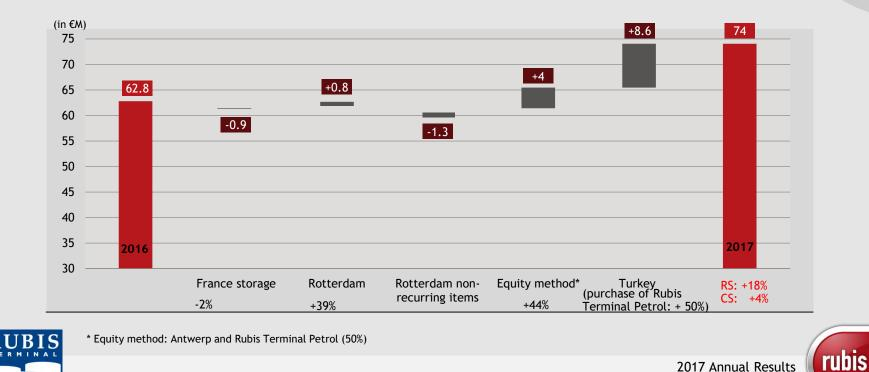
RUBIS TERMINAL - STORAGE BUSINESS

GLOBAL PERIMETER INCLUDING ANTWERP AT 100%



RUBIS TERMINAL - STORAGE BUSINESS

CHANGE IN EBIT INCLUDING JOINT VENTURES*



Key facts

Storage

Key figures

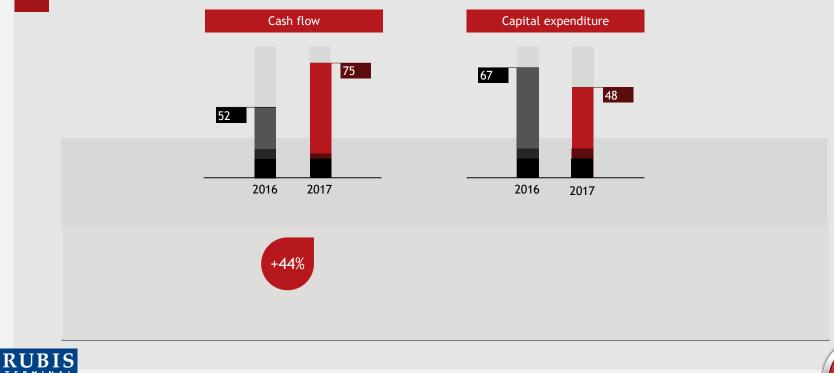
Fuel distribution

Support and Services

Outlook

RUBIS TERMINAL - CONSOLIDATED DATA

(in €M)



2017 Annual Results



Key facts

Storage

Key figures

Fuel distribution



RUBIS ÉNERGIE



FUEL DISTRIBUTION

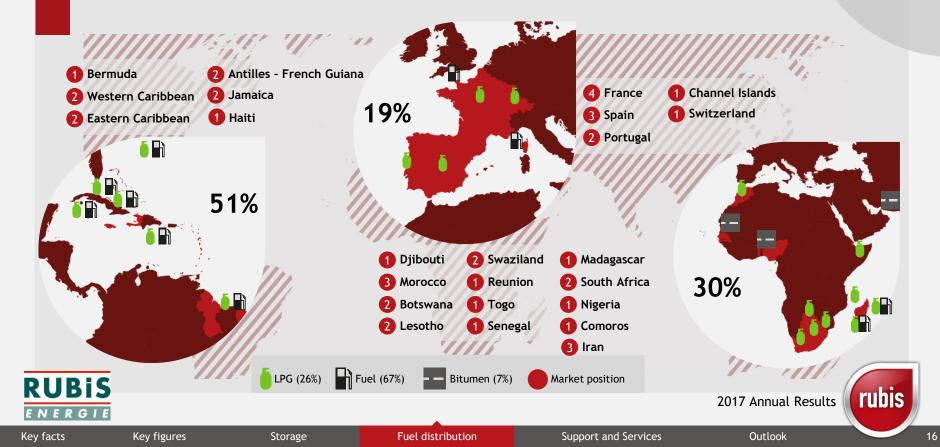
- Motor gas stations
- Commercial and industrial fuels
- LPG
- Aviation/marine
- Lubricants
- Bitumen

2017 Annual Results

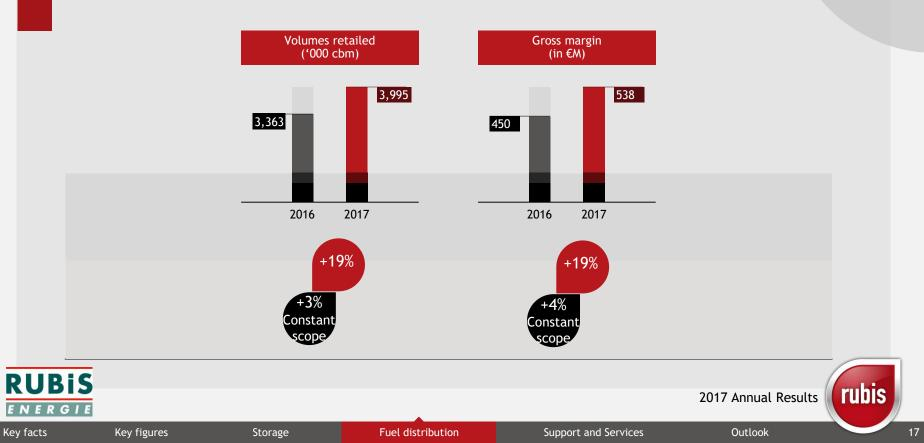
Outlook



RUBIS ÉNERGIE: 4.5 MILLION CBM IN RETAIL DISTRIBUTION

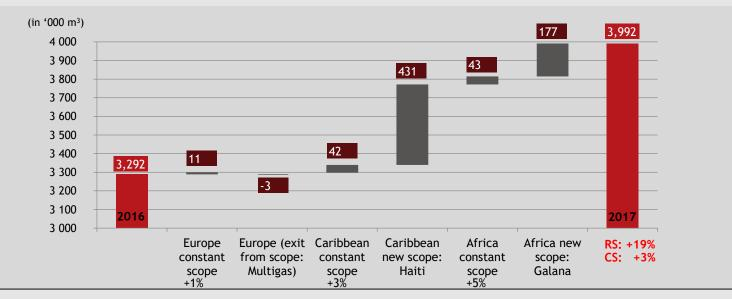


RUBIS ÉNERGIE: KEY FIGURES - RETAIL DISTRIBUTION



RUBIS ÉNERGIE: DISTRIBUTION BUSINESS

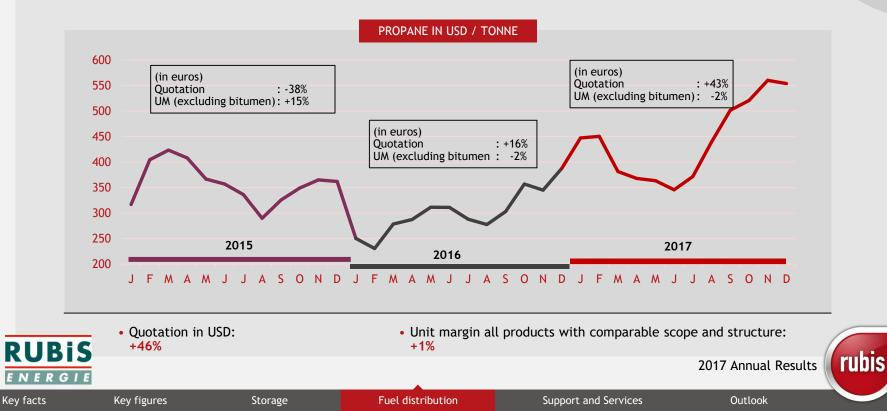
CHANGE IN VOLUMES RETAIL DISTRIBUTION (AT CONSTANT STRUCTURE)





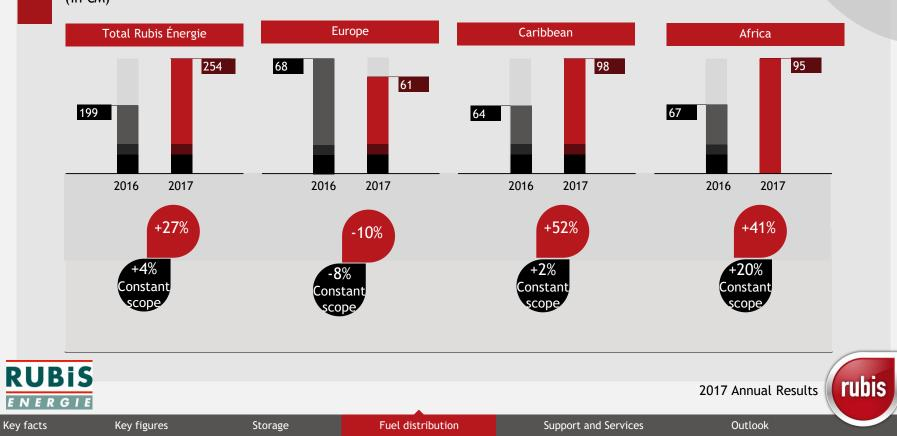
RUBIS ÉNERGIE: SUPPLY PRICES

HIGH RESILIENCE OF UNIT MARGINS COMPARED TO OIL PRICES VOLATILITY



19

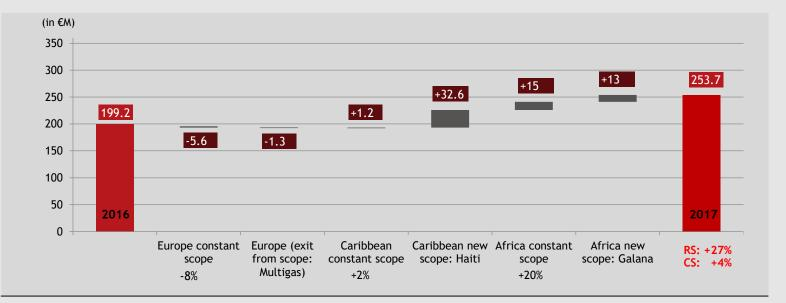
RUBIS ÉNERGIE: EBIT BY GEOGRAPHICAL BREAKDOWN (in €M)



20

RUBIS ÉNERGIE: DISTRIBUTION BUSINESS

CHANGE IN EBIT BY GEOGRAPHICAL BREAKDOWN





RUBIS ÉNERGIE: CONSOLIDATED DATA (in €M)

Storage

Key facts

Key figures

Cash flow Capital expenditure 247 114 200 74 2016 2017 2016 2017 +23% **RUBIS** rubis 2017 Annual Results ENERGIE

Support and Services

Outlook

Fuel distribution

22

RUBIS SUPPORT AND SERVICES



Storage

- Refining (SARA)
- Shipping
- Trading
- Logistics

2017 Annual Results

Outlook



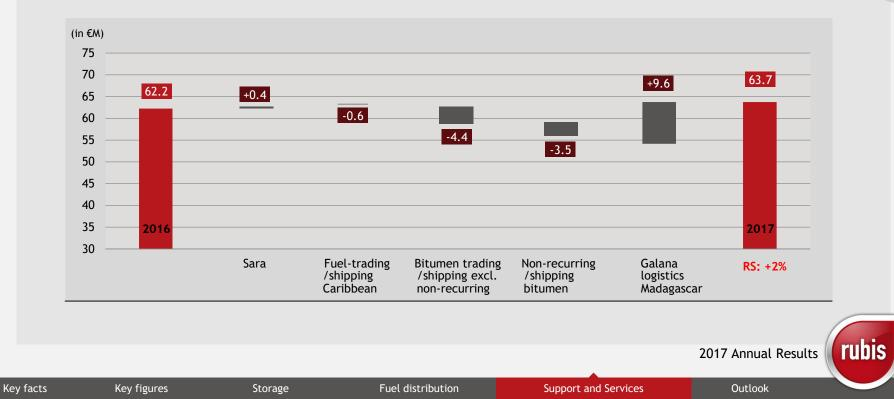
Key facts

Key figures

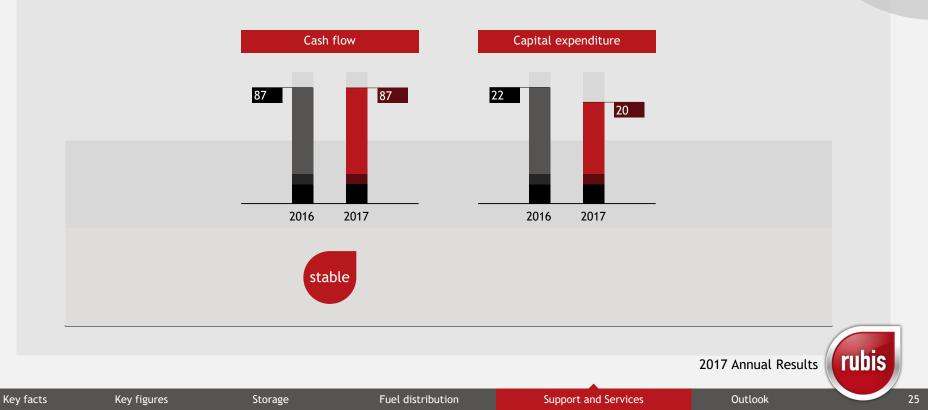
Fuel distribution

RUBIS SUPPORT AND SERVICES

CHANGE IN EBIT BY ACTIVITY



RUBIS SUPPORT AND SERVICES: CONSOLIDATED DATA (in €M)





(in €M)		2016 réel	2017 réel	2018 budget
RUBIS ÉNERGIE	Safety, maintenance	25	30	45
	Organic growth	49	84	115
	TOTAL RUBIS ÉNERGIE	74	114	160
RUBIS SUPPORT AND SERVICES	TOTAL RUBIS SUPPORT AND SERVICES	22	20	36
RUBIS TERMINAL	Safety, maintenance	24	27	34
	New projects (France)	23	21	14
	Capacity extension (Rotterdam)	20	0	38
	TOTAL RUBIS TERMINAL	67	48	86
	Total	163	182	282

2017 Annual Results



Storage

Activité Distribution



OUTLOOK

2018

2017 Annual Results

Outlook



Key facts

Key figures

Storage

Fuel distribution



The will to undertake, the corporate commitment

Photo Credits: © rubis © Gilles Dacquin