



A MULTI-LOCAL SPECIALIST

- STORAGE
- RETAIL DISTRIBUTION
- SUPPORT AND SERVICES

OF FUEL PRODUCTS

2018 Half-year Results



Highlights

Consolidated data

Storage



HIGHLIGHTS

As of june 30, 2018

- Turkey
- Haiti / Madagascar integration
- US sanctions against Iran

2018 Half-year Results



Highlights

Consolidated data

Fuel distribution



As of June 30, 2018

2018 Half-year Results



Highlights

Consolidated data

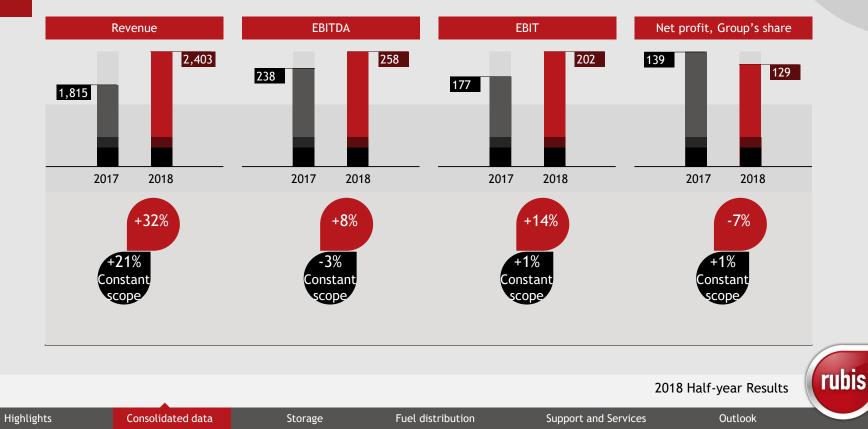
Storage ____

Fuel distribution

Support and Services

4

(in €M)



(in €M)



A SOUND FINANCIAL STRUCTURE

- DEBT / EBITDA (over a rolling 12-month period): 1.05
- DEBT / EQUITY: 0.25

2018 Half-year Results

rubis

(in €M)

Net financial position as of December 31, 2017	(687)
Cash flow	210
Change in working capital	(21)
Rubis Terminal capex	(29)
Rubis Énergie capex	(44)
Rubis Support and Services capex	(34)
Rubis holding capex	(1)
Net acquisition of financial assets	(5)
Change in loans and advances, other flows	1
Dividend paid out to shareholders and minority interest	(95)
Increase in shareholder's equity	159
Impact of change in scope and exchanges rates	1
Net financial position as of June 30, 2018	(545)

2018 Half-year Results

Outlook

rubis

Highlights

Support and Services

Storage

Consolidated data

RUBIS TERMINAL



BULK LIQUID STORAGE

- Fuels
 - Fertilizers
 - Chemicals
 - Edible oils / Molasses

2018 Half-year Results

Outlook



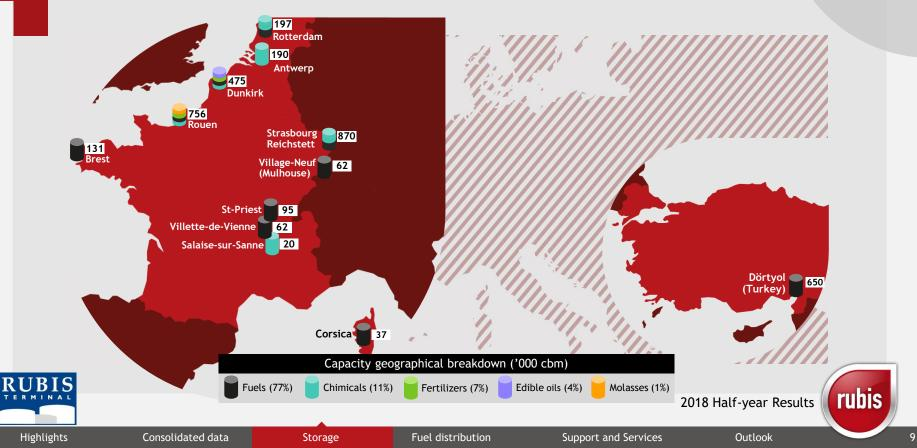
Highlights

Consolidated data

Storage

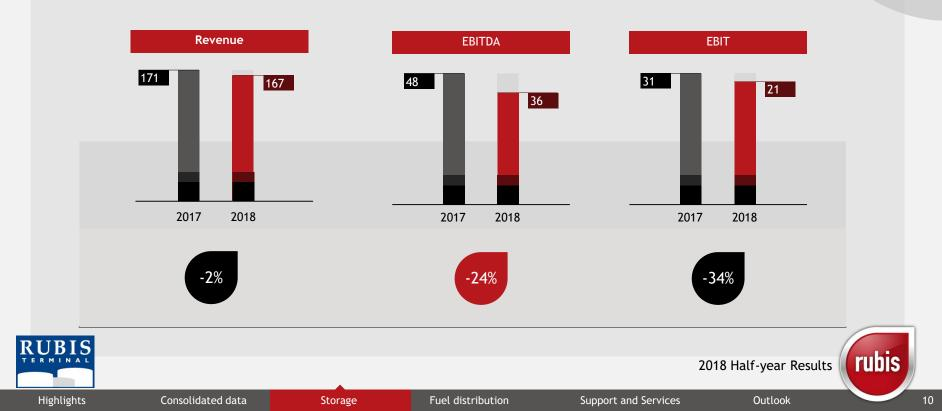
Fuel distribution

RUBIS TERMINAL - STORAGE CAPACITY: 3.5 MILLIONS CBM

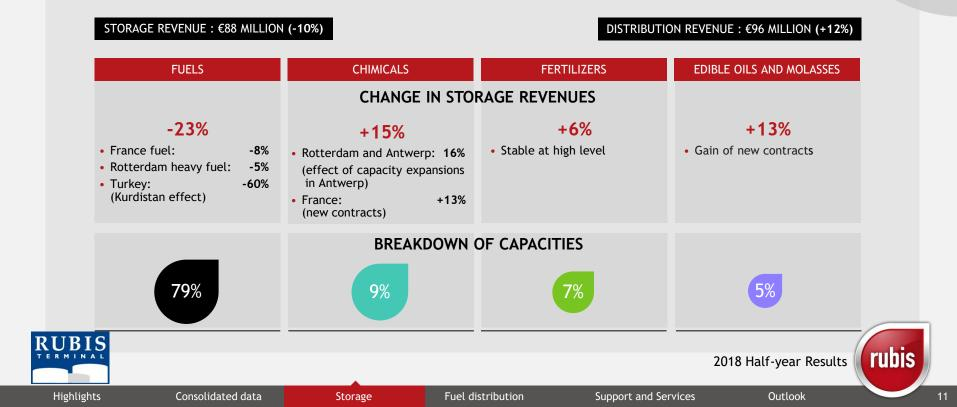


RUBIS TERMINAL - CONSOLIDATED DATA

(in €M)

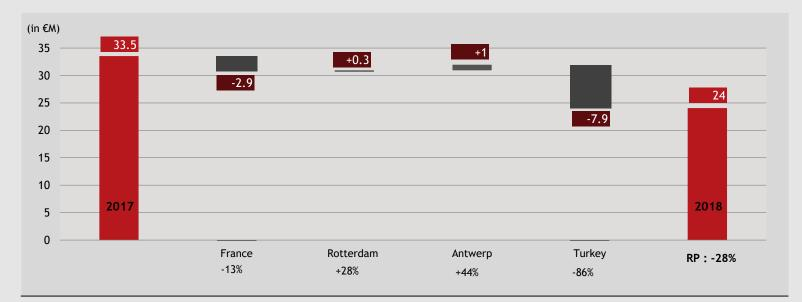


RUBIS TERMINAL - STORAGE BUSINESS GLOBAL PERIMETER INCLUDING 100% ANTWERP (JOINT-VENTURE)



RUBIS TERMINAL - STORAGE BUSINESS

CHANGE IN EBIT INCLUDING 50% ANTWERP (JOINT-VENTURE)



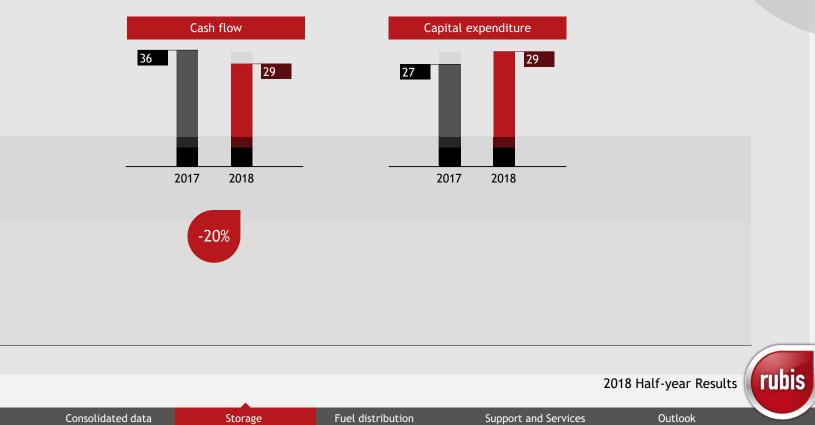


RUBIS TERMINAL - KEY FIGURES

(in €M)

RUBIS

Highlights



RUBIS ÉNERGIE



FUEL DISTRIBUTION

- Motor gas stations
- Commercial and industrial fuels
- LPG
- Aviation/marine
- Lubricants
- Bitumen

2018 Half-year Results

Outlook



Highlights

Consolidated data

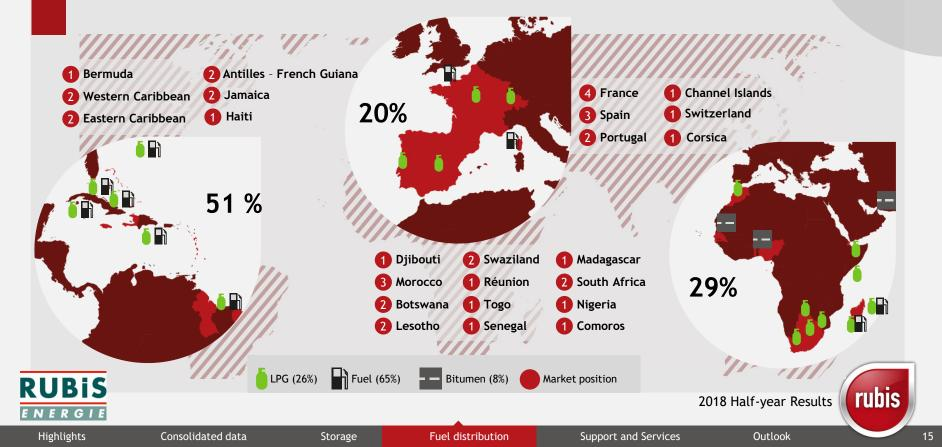
Storage

Fuel distribution

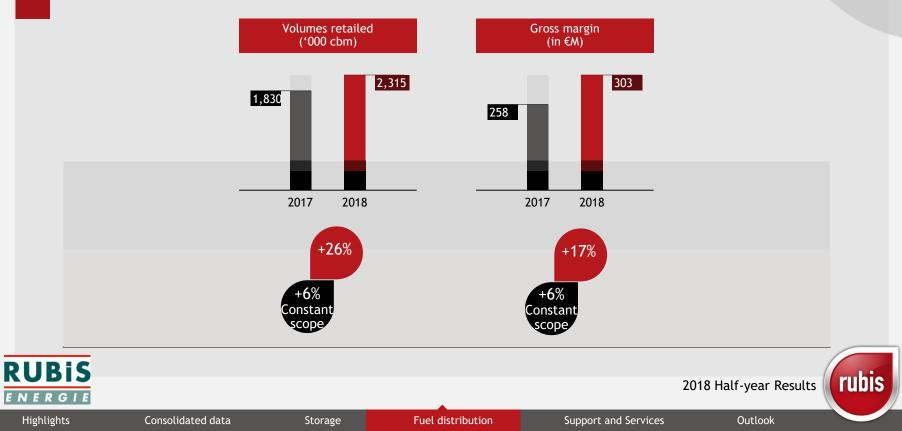
Support and Services

14

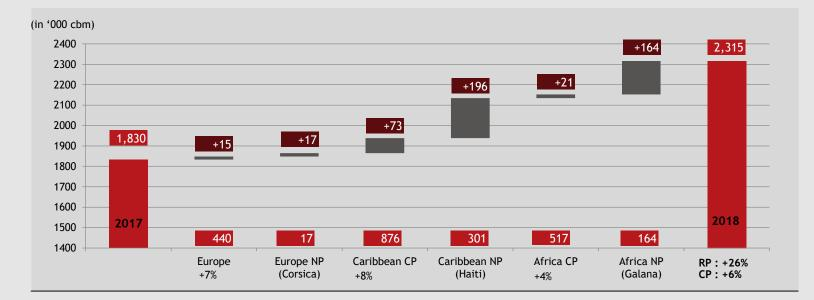
RUBIS ÉNERGIE: 4.5 MILLION CBM ON A YEAR-ON-YEAR BASIS



RUBIS ÉNERGIE: KEY FIGURES - RETAIL DISTRIBUTION



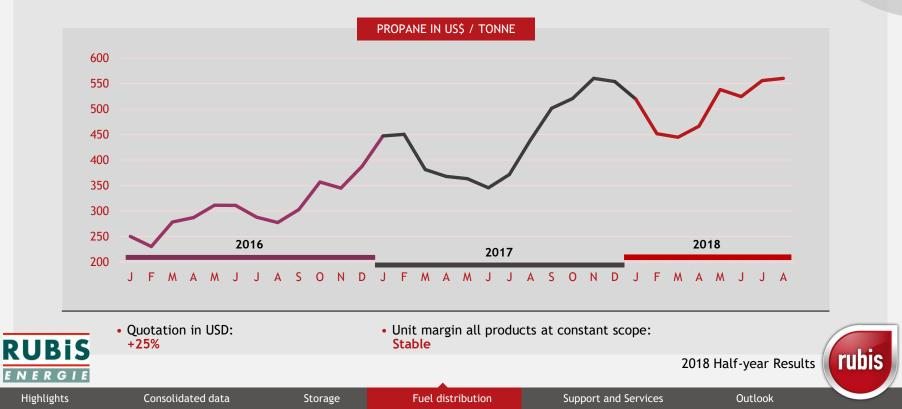
RUBIS ÉNERGIE: DISTRIBUTION BUSINESS CHANGE IN VOLUMES IN RETAIL DISTRIBUTION





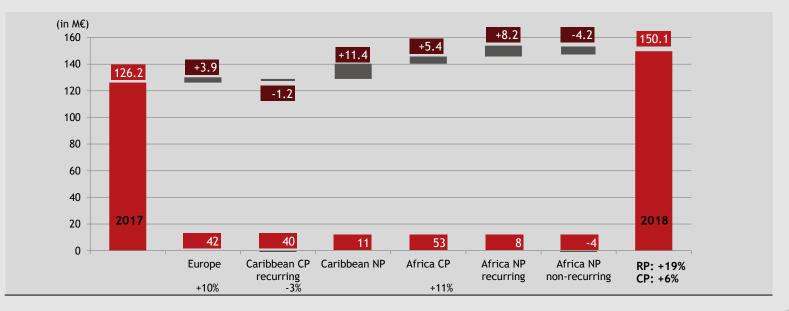
RUBIS ÉNERGIE: SUPPLY PRICES

STRONG MARGIN RESILIENCE VERSUS PRICES VOLATILITY



RUBIS ÉNERGIE: RETAIL DISTRIBUTION

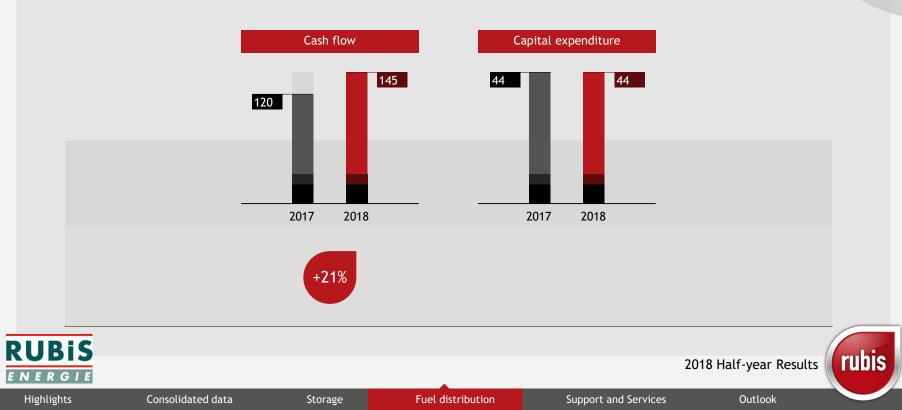
CHANGE IN EBIT BY GEOGRAPHICAL AREA






RUBIS ÉNERGIE: KEY FIGURES





RUBIS SUPPORT AND SERVICES



- Shipping
- Supply
- Refining (SARA)

Support and Services

Trading

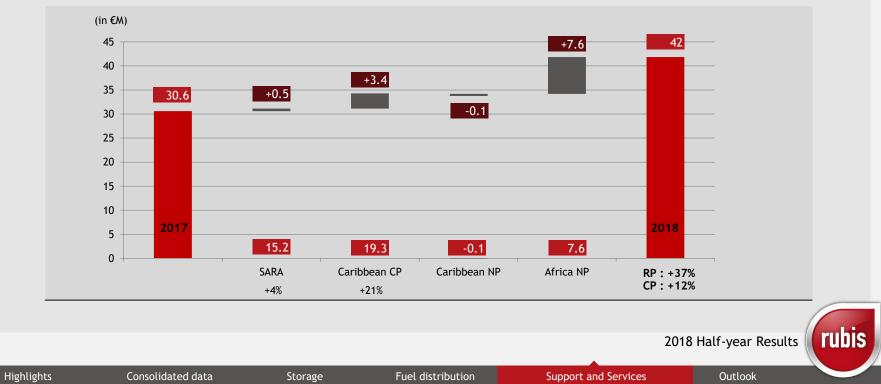
2018 Half-year Results

Outlook



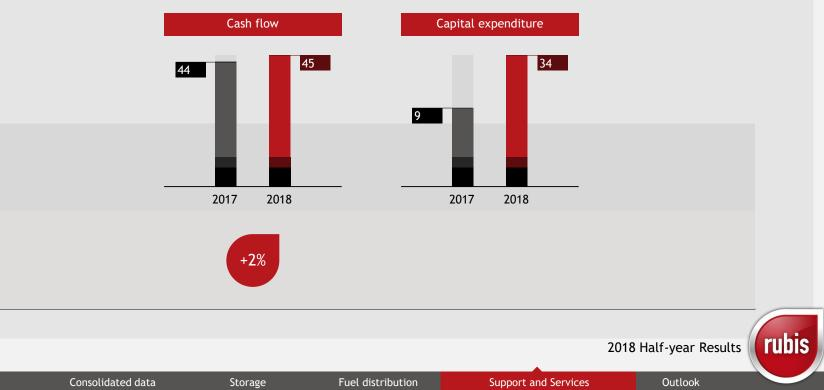
RUBIS SUPPORT AND SERVICES


CHANGE IN EBIT BY GEOGRAPHICAL AREA



RUBIS SUPPORT AND SERVICES: KEY FIGURES (in €M)

Highlights





2018 Half-year Results



Outlook

24



The will to undertake, the corporate commitment

Photo Credits: © Gilles Dacquin © Rubis