

2016

Annual Results



A MULTI-LOCAL SPECIALIST

- STORAGE
- RETAIL DISTRIBUTION
- SUPPORT AND SERVICES

OF FUEL PRODUCTS





KEY FACTS

2016

- Acquisition of Bermuda Gas
- Acquisition of additional 25% of Eres, bringing Rubis' holding at 100%
- Sale of Multigas

2017

- Purchase of Dinasa, leading distributor of fuel products in Haiti
- Purchase 50 % of Delta Rubis Petrol, full ownership of the Rubis Group

2016 Annual Results



Key facts Key figures

Storage

Fuel distribution

Support and Services

Outlook



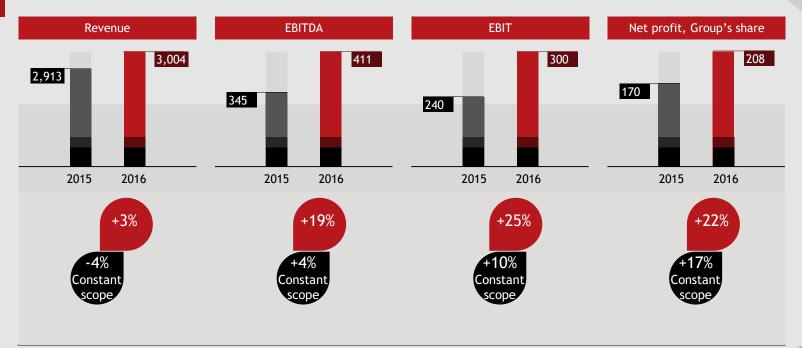
KEY FIGURES

As of December 31, 2016

2016 Annual Results

CONSOLIDATED DATA

(in €M)

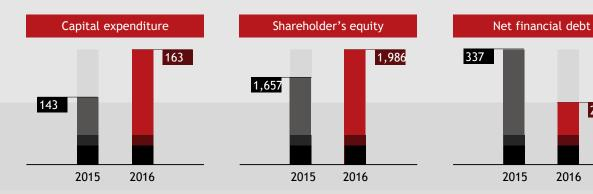


2016 Annual Results



CONSOLIDATED DATA

(in €M)



A SOUND FINANCIAL STRUCTURE

• DEBT / EBITDA: 0.6

• DEBT / EQUITY: 0.11

2016 Annual Results

228

CONSOLIDATED DATA

(in €M)

Net financial position as of December 31, 2015	(337)
Cash flow	326
Change in working capital	(28)
Rubis Terminal capex	(67)
Rubis Énergie capex	(74)
Rubis Support et Services capex	(22)
Net acquisition of financial assets	(27)
Change in loans and deposit, other items	(3)
Dividend paid out to shareholders and minority interest	(136)
Increase in shareholder's equity	128
Impact of change in scope and exchanges rates	12
Net financial position as of December 31, 2016	(228)

2016 Annual Results





RUBIS TERMINAL

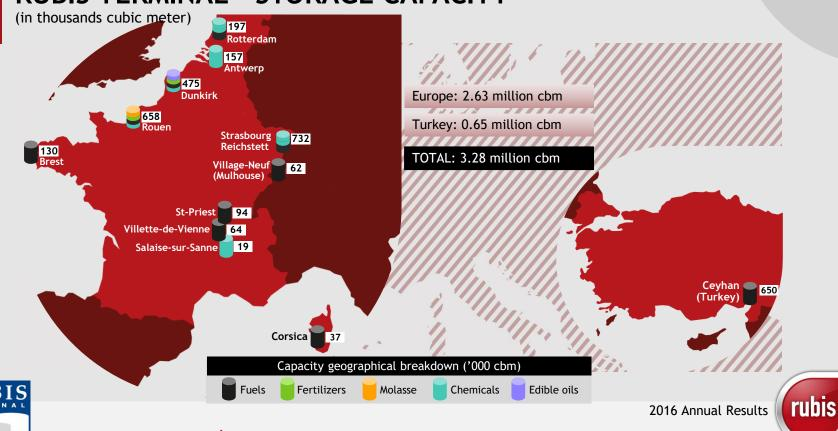
BULK LIQUID STORAGE

- Fuels
- Fertilizers
- Chemicals
- Molasses/edible oils

rubis 2016 Annual Results

Outlook

RUBIS TERMINAL - STORAGE CAPACITY



RUBIS TERMINAL - STORAGE BUSINESS

GLOBAL PERIMETER INCLUDING JOINT VENTURES*

FUELS	CHEMICALS	FERTILIZERS	EDIBLE OILS AND MOLASSES
+5% • France fuel: +4% • Rotterdam heavy fuel: +6% • Turkey: +14%	+5% • Rotterdam and Antwerp: +7% • France: stable	+1% • Rouen: new compensation spot Euronext	+8% • Additional spot contracts
68%	24%	5%	3%

RUBIS

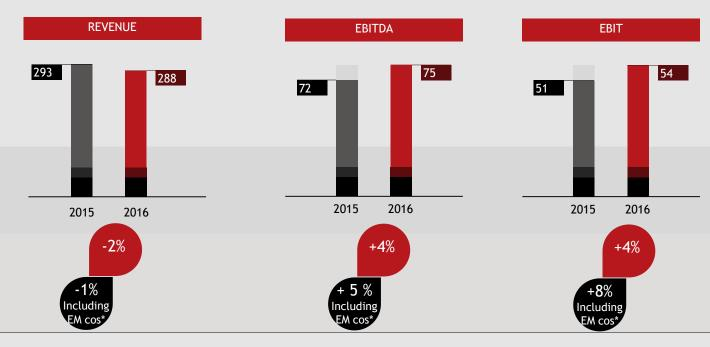
2016 Annual Results



^{*} Equity method: Antwerp and Delta Rubis (50%)

RUBIS TERMINAL - KEY FIGURES

(in €M)





^{*} Equity method: Antwerp and Delta Rubis (50%)

2016 Annual Results



Key facts

Key figures

Storage

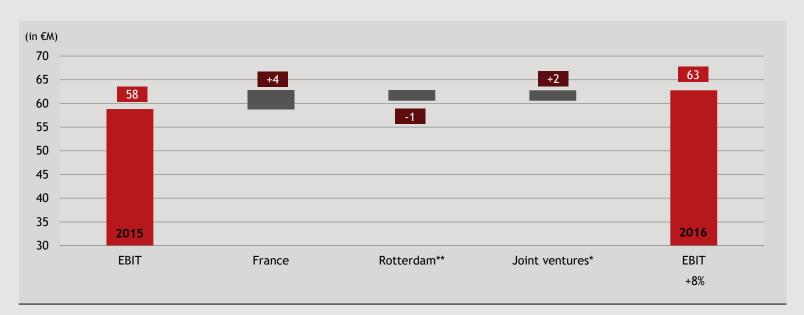
Fuel distribution

Support and Services

Outlook

RUBIS TERMINAL - STORAGE BUSINESS

CHANGE IN EBIT INCLUDING JOINT VENTURES* +8%





^{*} Equity method: Antwerp and Delta Rubis (50%)

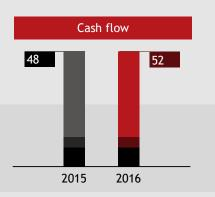
2016 Annual Results

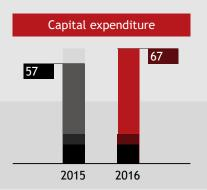


^{**} Excluding 2015 exceptional volumes

RUBIS TERMINAL - KEY FIGURES

(in €M)







Storage



rubis 2016 Annual Results

Support and Services Outlook



RUBIS ÉNERGIE

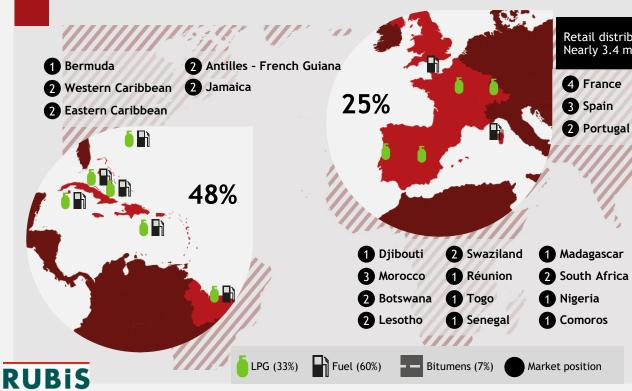
FUEL DISTRIBUTION

- Motor gas stations
- Commercial and industrial fuels
- LPG
- Aviation marine
- Lubricants
- Bitumens

2016 Annual Results

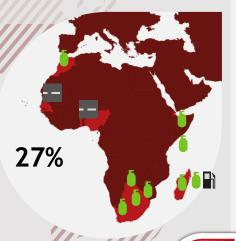
Key facts Key figures Fuel distribution Support and Services Outlook Storage

RUBIS ÉNERGIE: VOLUMES GEOGRAPHICAL BREAKDOWN



Retail distribution all products Nearly 3.4 million cbm

- 1 Channel Islands
- 1 Switzerland



2016 Annual Results



Key facts Key figures

ENERGIE

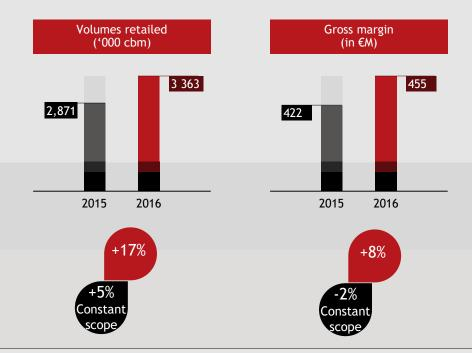
Storage

Fuel distribution

Support and Services

Outlook

RUBIS ÉNERGIE: KEY FIGURES - RETAIL DISTRIBUTION





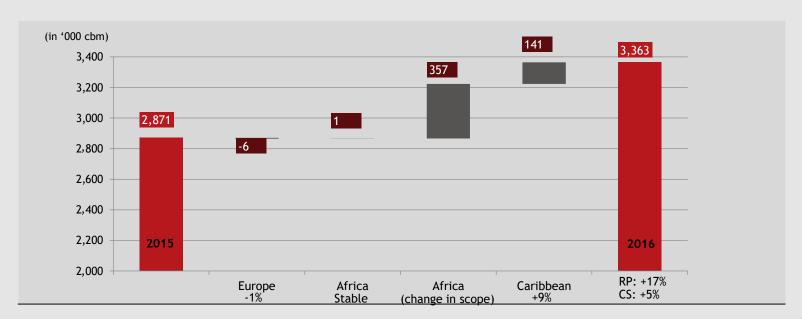
Key facts

2016 Annual Results



RUBIS ÉNERGIE: DISTRIBUTION BUSINESS

CHANGE IN VOLUMES RETAIL DISTRIBUTION



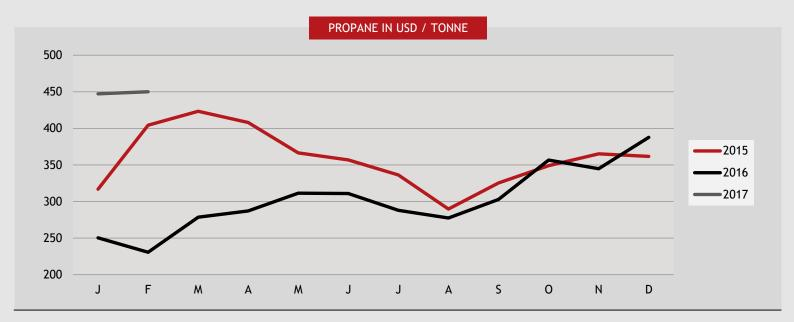


Key facts

2016 Annual Results



RUBIS ÉNERGIE: SUPPLY PRICES





• Cotation in USD: -16%

 Unit margin all products at constant scope: -2% (Excluding exceptional volumes)

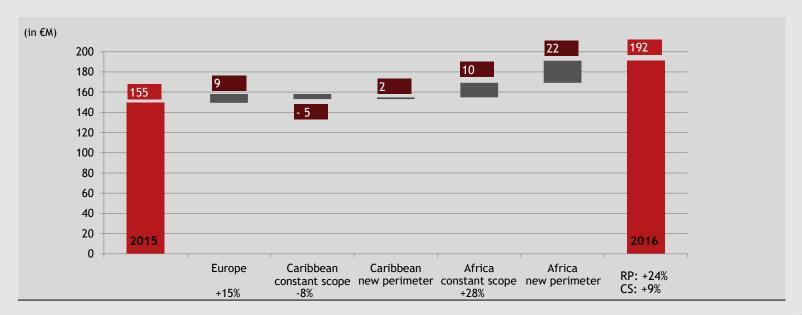
2016 Annual Results



Key facts Key figures

RUBIS ÉNERGIE: DISTRIBUTION BUSINESS

CHANGE IN EBIT BY GEOGRAPHICAL AREA





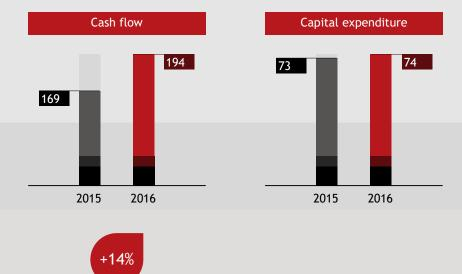
Key facts

2016 Annual Results



RUBIS ÉNERGIE: KEY FIGURES

(in €M)









RUBIS SUPPORT AND SERVICES

SHIPPING - SUPPLY REFINING (SARA) TRADING

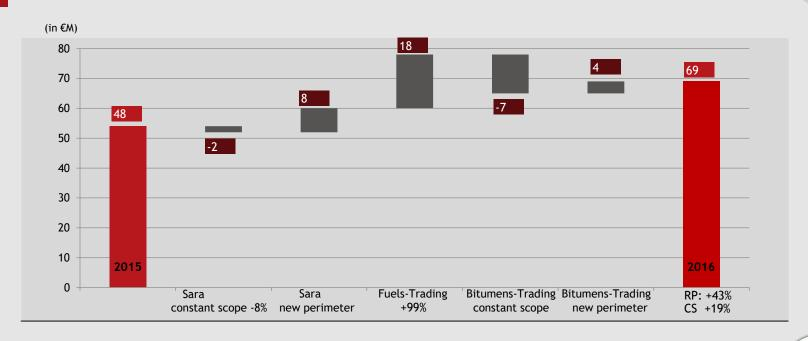
2016 Annual Results



Support and Services

RUBIS SUPPORT AND SERVICES

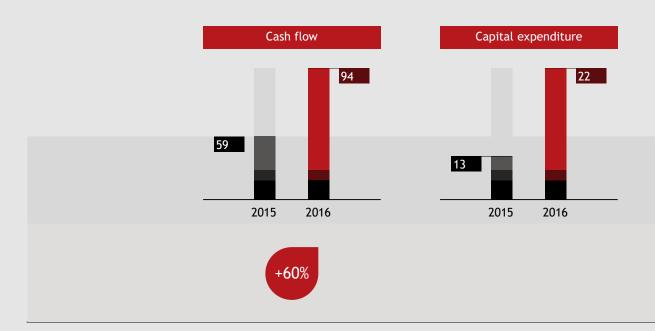
CHANGE IN EBIT BY ACTIVITY



2016 Annual Results

RUBIS SUPPORT AND SERVICES: KEY FIGURES

(in €M)



2016 Annual Results



CAPEX

(in €M)		2015 actual	2016 actual	2017 budget
RUBIS ÉNERGIE	Safety, maintenance	25	25	30
	Organic growth	48	49	71
	TOTAL RUBIS ÉNERGIE	73	74	101
RUBIS SUPPORT ET SERVICES	TOTAL RUBIS SUPPORT ET SERVICES	13	22	25
RUBIS TERMINAL	Safety, maintenance	17	24	27
	New projects (France)	14	23	21
	Capacity extension (Rotterdam)	26	20	13
	TOTAL RUBIS TERMINAL	57	67	61
	Total	143	163	187
SUBTOTAL	Equity method			
	Antwerp (50%)	12	18	12
	Turkey (100% from January 2017)	3	2	11
	Subtotal	15	20	23

2016 Annual Results





OUTLOOK

2017

rubis 2016 Annual Results

Outlook



The will to undertake, the corporate commitment

Photos credits:

- © Christophe Bogula
- © rubis
- © Clarisse Gobin Swiecznik
- © Xavier Pincedé
- © Pia Miguet