

RUBIS TERMINAL

RUBIS ÉNERGIE

RUBIS SUPPORT AND SERVICES

OUTLOOK

STORAGE

RETAIL DISTRIBUTION

SUPPORT AND SERVICES

OF PETROLEUM PRODUCTS:

A MULTI-LOCAL SPECIALIST







2015

EVENTS





NTS KEY FIGURES RUBIS TERMINAL

RUBIS ÉNERGIE

RUBIS SUPPORT AND SERVICES

OUTLOOK

• May: Capital increase

• June: Acquisition of Eres (bitumen in Western Africa)

• June: Acquisition of additional 35.5% of SARA (refinery in the French Antilles)

• July: Acquisition of SRPP (fuel retailing in Reunion island)

• September: Merger of LPG activities in Southern Africa

• October: Acquisition the ex-Total's assets in Djibouti





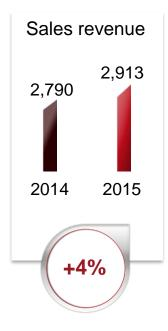
CONSOLIDATED DATA (IN €M)

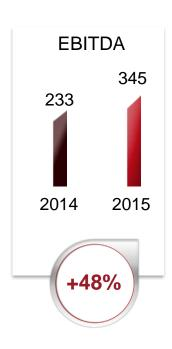
RUBIS TERMINAL

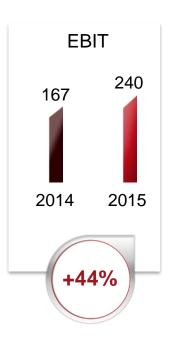
RUBIS ÉNERGIE

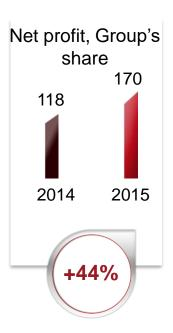
RUBIS SUPPORT AND SERVICES

OUTLOOK









Constant perimeter EBIT: +15%

NET PROFIT: +9%



CONSOLIDATED DATA (IN €M)

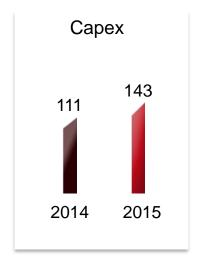
KEY FIGURES

RUBIS TERMINAL

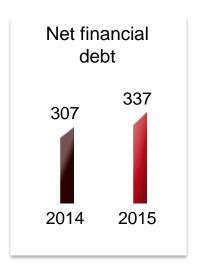
RUBIS ÉNERGIE

RUBIS SUPPORT AND SERVICES

OUTLOOK







A sound financial structure

DEBT / EBITDA: 0.98

DEBT / EQUITY: 0.20



CONSOLIDATED DATA (IN €M)

KEY FIGURES

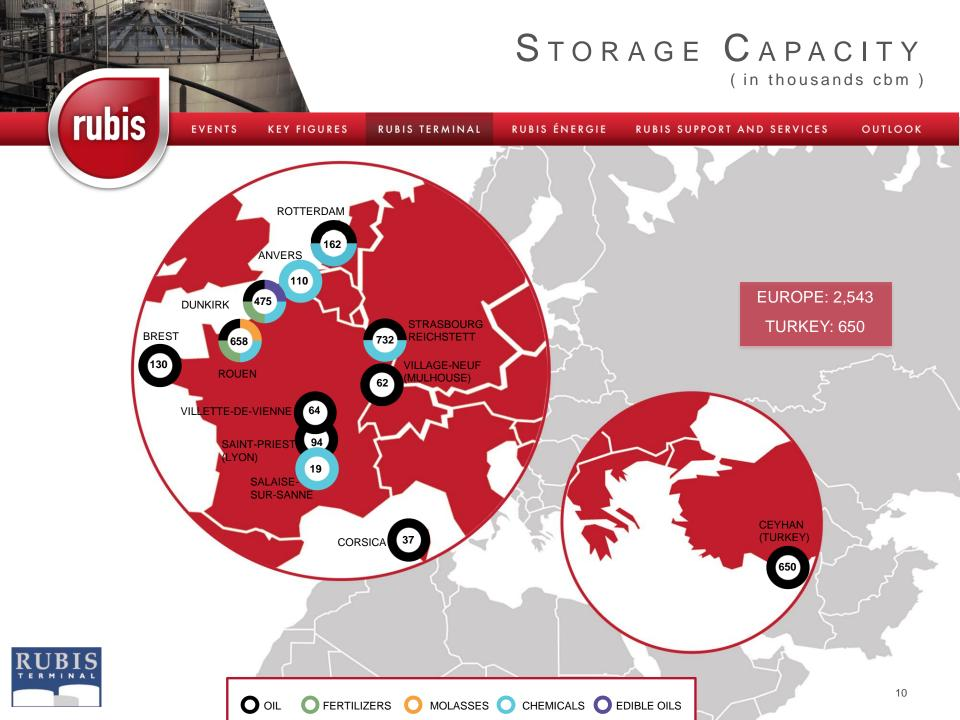
RUBIS TERMINAL

RUBIS ÉNERGIE

RUBIS SUPPORT AND SERVICES

Net financial position as of December 31, 2014	(307)
Cash flow	261
Change in working capital	177
Rubis Terminal capex	(57)
Rubis Énergie capex	(73)
Rubis Support and Services capex	(13)
Net acquisitions of financial assets	(432)
Dividends paid to shareholders and minorities	(88)
Increase in shareholder's equity	202
Impact of change in perimeter and exchanges rates	(6)
Net financial position as of December 31, 2015	(337)







STORAGE ACTIVITY

KEY FIGURES RUBIS TERMINAL

RUBIS ÉNERGIE

RUBIS SUPPORT AND SERVICES

OUTLOOK

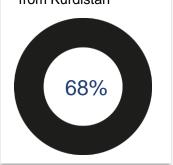
REVENUES BY PRODUCT: +6% GLOBAL PERIMETER INCLUDING ALL SITES ON 100% BASIS

STORAGE REVENUE: €M173 (+6%) WHOLESALE REVENUE: €M165 (-10%)

PETROLEUM PRODUCTS

+12%

- France: +1%
- Rotterdam: 19% stabilization following the bankruptcy of a major customer in 2014
- Turkey: +81% strong increase in crude oil from Kurdistan



CHEMICAL PRODUCTS

-4%

- Rotterdam and Antwerp: +3%
- Slowdown in France:
 -19%



FERTILIZERS

+3%

Strong campaign



EDIBLE OILS AND MOLASSES

-10%

Stable after falling edible oils related to biofuels policy (since 2013)







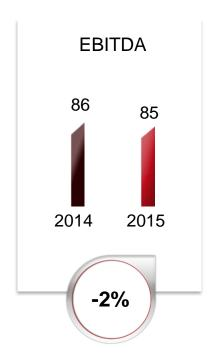
RUBIS TERMINAL

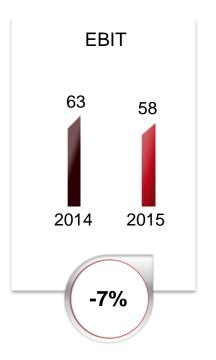
RUBIS ÉNERGIE

RUBIS SUPPORT AND SERVICES

OUTLOOK

PROFIT INCLUDING SHARE OF ASSOCIATES









STORAGE ACTIVITY

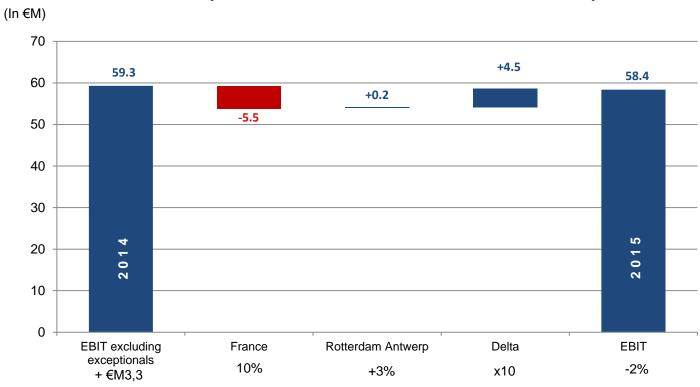
RUBIS TERMINAL

RUBIS ÉNERGIE

RUBIS SUPPORT AND SERVICES

OUTLOOK

CHANGE IN EBIT INCLUDING SHARE OF ASSOCIATES (EXCLUDING EXCEPTIONALS IN 2014)







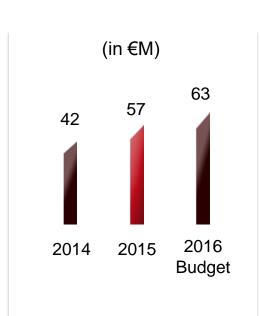
RUBIS TERMINAL

RUBIS ÉNERGIE

RUBIS SUPPORT AND SERVICES

OUTLOOK

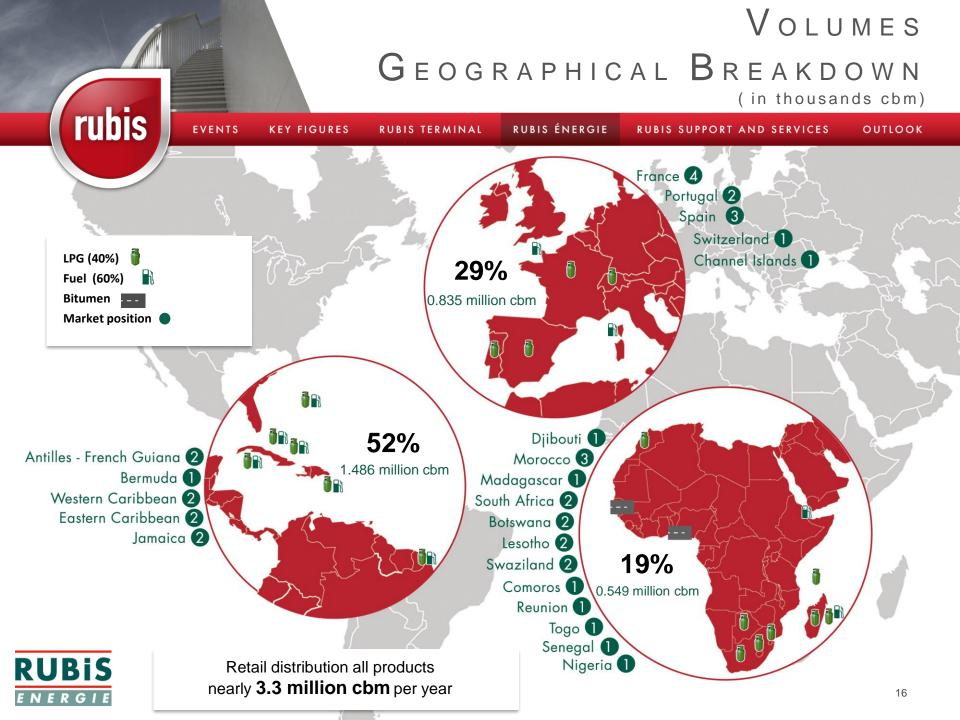
CAPEX AND OUTLOOK



- Transhipment of LPG (Antwerp)
- 76,000 cbm capacity extension in Rouen (France) in the prevention technological risk plan and new contracts (Sagess) and fertilizers
- Purchase of a new terminal in Villette-de-Vienne (Auvergne-Rhône-Alpes region) in France (Sagess contract)
- · Chemical capacity being contracted in France







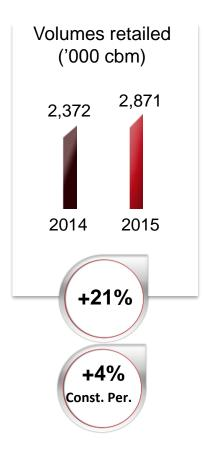


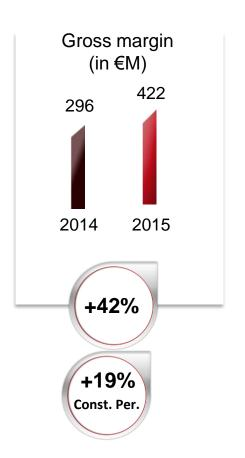
KEY FIGURES

S KEY FIGURES RUBIS TERMINAL

RUBIS ÉNERGIE

RUBIS SUPPORT AND SERVICES







QUOTATION

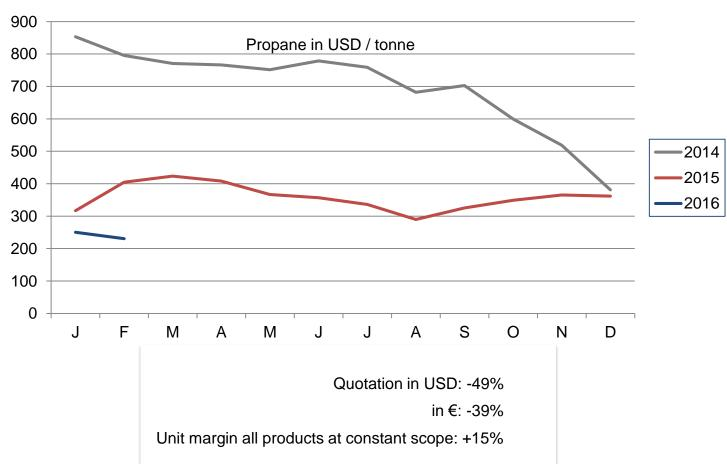


EVENTS K

KEY FIGURES RUBIS TERMINAL

RUBIS ÉNERGIE

RUBIS SUPPORT AND SERVICES



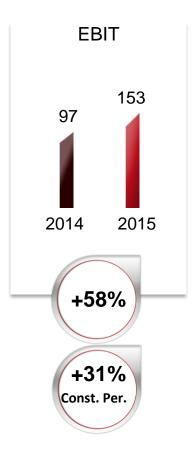


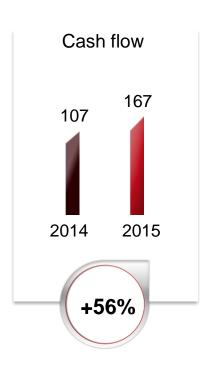


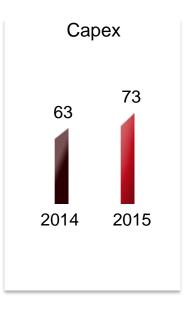
RUBIS TERMINAL

RUBIS ÉNERGIE

RUBIS SUPPORT AND SERVICES











DISTRIBUTION RETAIL

EVENTS KEY FIGURES

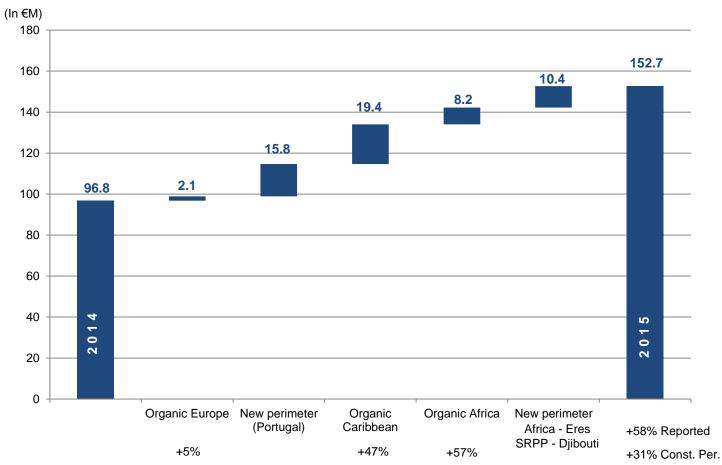
RUBIS TERMINAL

RUBIS ÉNERGIE

RUBIS SUPPORT AND SERVICES

OUTLOOK

CHANGE IN EBIT +58%





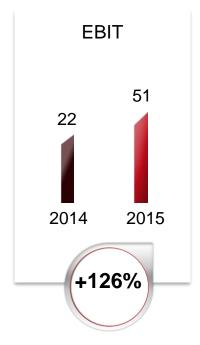
20

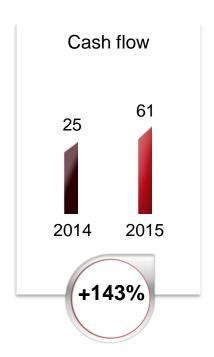




RUBIS SUPPORT AND SERVICES

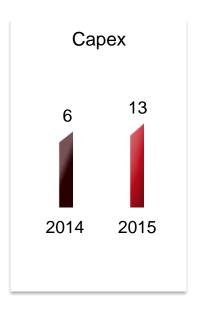
OUTLOOK





RUBIS ÉNERGIE

RUBIS TERMINAL





EVENTS

KEY FIGURES

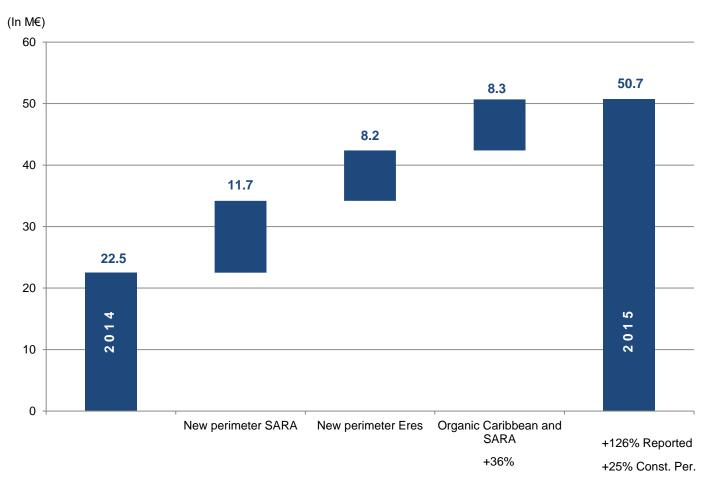
RUBIS TERMINAL

RUBIS ÉNERGIE

RUBIS SUPPORT AND SERVICES

OUTLOOK

CHANGE IN EBIT



C A P E X



EVENTS KEY FIGURES

RUBIS TERMINAL

RUBIS ÉNERGIE

RUBIS SUPPORT AND SERVICES

(in M€)	2014 actual	2015 actual	2016 budget
RUBIS ÉNERGIE	63	73	81
Maintenance	17	25	23
Organic growth	30	48	58
Assets (Switzerland)	16		
RUBIS SUPPORT AND SERVICES	6	13	15
RUBIS TERMINAL	42	57	63
Maintenance	18	17	23
New projects (France)	15	14	36
Capacity extension (Rotterdam)	9	26	5
TOTAL	111	143	159
Associates			
Antwerp (50%)	3	12	14
Ceyhan (50%)	9	3	3
SUBTOTAL	12	15	16



OUTLOOK

2016





The will to undertake The corporate commitment

Photos Credits:

Photo 1: © RUBIS

Photo 2 : © Lennart Van Roosendaal, Rubis Terminal Rotterdam

Photo 3: © Joris Christiaens, ITC Rubis Terminal Antwerp

Photo 4 : © Lennart Van Roosendaal, Rubis Terminal Rotterdam

Photo 5 : © Christophe Bogula, Rubis Terminal Strasbourg

Photo 6: © Lennart Van Roosendaal, Rubis Terminal Rotterdam

Photo 7: © SDSP, Rubis Terminal Saint-Priest

Photo 8 : © SARA, Société Anonyme de la Raffinerie des Antilles

Photo 9: © Lennart Van Roosendaal, Rubis Terminal Rotterdam